



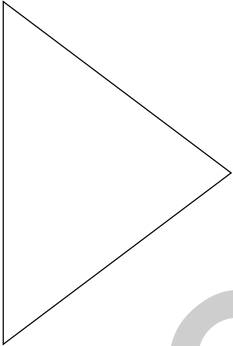
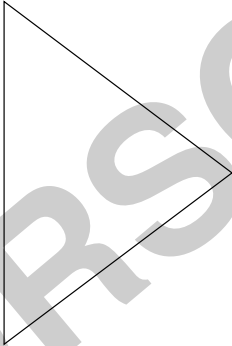
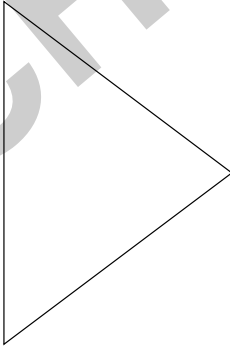
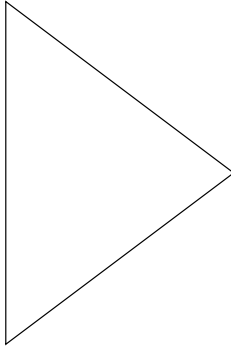











Kopiervorlage 38: Familie Form: Formenplättchen kennenlernen

Zur Erstellung der kleinen Formplättchen die KV um ca. 20% verkleinern.

rot	blau	grün	gelb
			
			
			
			

Kopiervorlage 41: Familie Form: Sieben Dreiecke?

Mimi-Maus hat die Dreiecke an einer Stelle angeknabbert.
Zeichne die fehlenden Ecken mit einem Bleistift.



Kopiervorlage 50: Menge-Zahl-Lotto 1

Vorder- und Rückseite auf DIN A3 (141 %) vergrößern. Bildseite als Grundplatte verwenden.
Seite mit Zahlen ausschneiden und Kärtchen, gemäß der Anzahl, auf die Bilder legen.

